


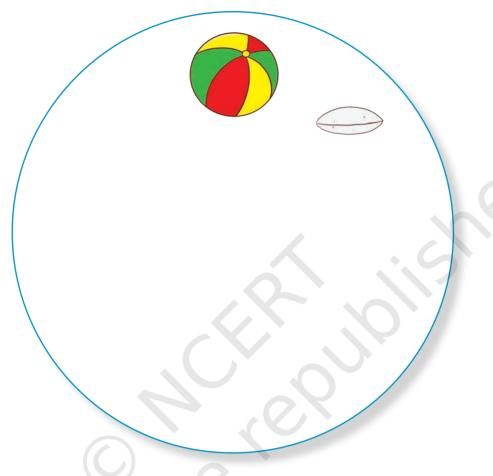
Vidya didi asked all the children to sit in a circle.

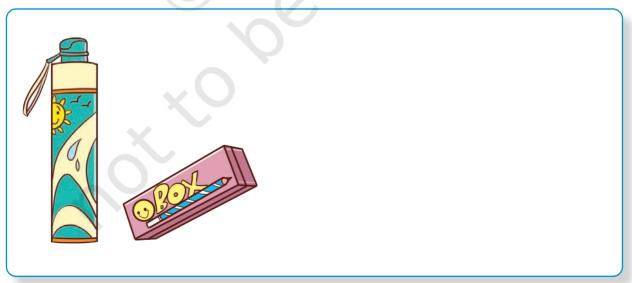


Ask children to play this game in the class. Let the children name two things—one long and one round. Every time, they can take the name of a new thing and avoid repetition. For long objects, children may focus on one dimension like tall, wide, etc. For example, some may say a tumbler is long whereas for some others, it may be round. Both views need to be considered. Let children explain their logic of saying so.



A. Draw round objects in and long objects in



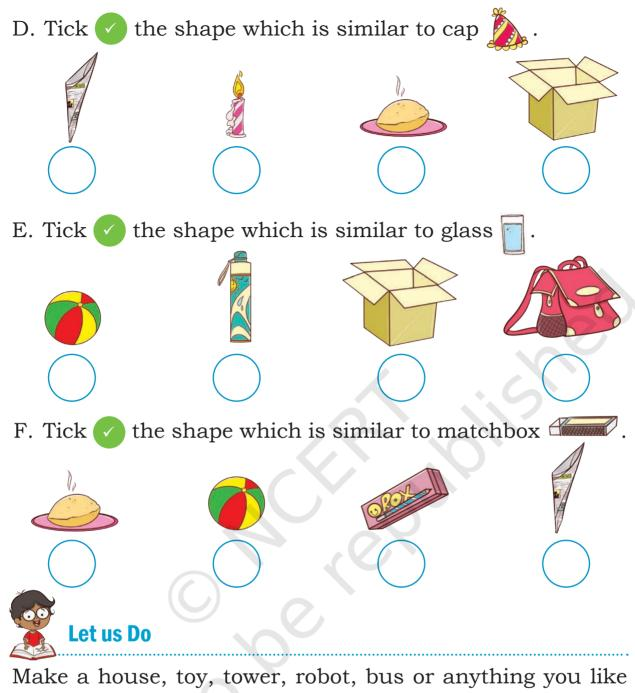






B. Match the objects which are similar in shape.







Make a house, toy, tower, robot, bus or anything you like using different objects in your surroundings. You can also use notebooks, books, pencil box, water bottle, waste or old boxes, birthday caps, funnels, etc.

Divide the children in four groups. Give one shape to each group and ask children to bring two different used or waste objects similar to that shape. Display all the collected things in the classroom and let children share their things and the reason why they choose those particular things.







Children are playing carrom as shown below. You can also play and see how a striker slides to reach the corner.



A. Write 'R' for rolling objects and 'S' for sliding objects in the given in the below picture.



- B. Collect different objects from your surroundings and see if they roll or slide.
- C. Do you see things which can do both, roll and slide? If yes, discuss in the class.

Ask children to tell about different objects in their house or school which roll as well as slide. Also discuss which features of the objects help them to roll or slide on a plain surface.







Find whether the following objects roll, slide or do both.

Put or X

Object	Rolls	Slides	Rolls as well as slides
0.1301/201			



Project Work

- A. Collect cardboard boxes like shoe boxes, empty food boxes, fruit boxes, etc. Make a slit on front of the box and draw eyes, mouth and nose, make a puppet with help of your parent or teacher and play with it. Make puppets from your favourite stories and do a puppet show in your classroom.
- B. Make towers with different objects. Find which shape of objects make taller and stable towers.
- C. Create different shapes and objects by using clay.



